IPC_HCMN1102-R5028P20D1610 Release Notes

Zhejiang Uniview Technologies Co., Ltd

IPC_HCMN1102-R5028P20D1610

Release Notes

Keywords: Version information, version upgrade

Abstract: This document provides detailed version information and upgrade procedure for

IPC_HCMN1102-R5028P20D1610.

Acronym:

Acronym	Full Name
IPC	IP Camera

Content

1 Version Information	3
1.1 Version Number ·····	3
1.2 Release History ·····	3
1.3 Version Mapping Table·····	3
2 Feature Change Description ······	4
3 Version Upgrade Procedure ······	4
3.1 Upgrade Overview·····	4
3.1.1 Version Upgrade Environment·····	4
3.1.2 Version Upgrade Modes·····	4
3.2 Upgrade Procedure ·····	5
3.2.1 Upgrade Through the Web ······	5

1 Version Information

1.1 Version Number

IPC_HCMN1102-R5028P20D1610

1.2 Release History

Table 1 Released versions

Version No.	Basic Version No.	Released On	Remarks
IPC_HCMN1102-R5028P20D1610	IPC_HCMN1102-R5028P09D1603	2016-12-5	Improved relese

1.3 Version Mapping Table

Table 2 Version mapping table

Product Mapping Item	Version No. (For External)
NVR301-04-P4	B3202
NVR301-08-P8	B3202

Table 3 Product models table

Product Series	IPC Series
Series	IPC6221ER, IPC6221LR,IPC6222ER,IPC641E, IPC6241SR, IPC6242SL, IPC6242SR, IPC641E, IPC642E
Models	IPC6221ER series: IPC6221ER-X20,IPC6221ER-X20P, IPC6221ER-X30, IPC6221ER-X30P
	IPC6221LR series: IPC6221LR-X20S, IPC6221LR-X20SP
	IPC6222ER series: IPC6222ER-X20, IPC6222ER-X20P, IPC6222ER-X30, IPC6222ER-X30P
	IPC6241SR series: IPC6241SR-X22,IPC6241SR-X30, IPC6241SR-X20
	IPC6242SL series: IPC6242SL-X22,IPC6242SL-X33, IPC6242SL-X22G、IPC6242SL-X33G
	IPC6242SR series: IPC6242SR-X22,IPC6242SR-X30, IPC6242SR-X33、 IPC6242SR-X20
	IPC641E series: IPC641E-X22I-IN, IPC641E-X22-IN, IPC641E-X22IR-IN
	IPC642E series: IPC642E-X22I-IN, IPC642E-X22-IN, IPC642E-X22IR-IN
Target file name	IPC_HCMN1102-R5028P20D1610.zip

2 Feature Change Description

Item	Feature	Description
Newly added Forgot password Provides the features Added detection	CPU utilization	Provides the diagnostic to record the information of CPU utilization.
	Provides the tips of request password in Login Web.	
	Added motion detection area configuration by grid.	
Improved features	Images	Improved images.
Deleted features	None	None

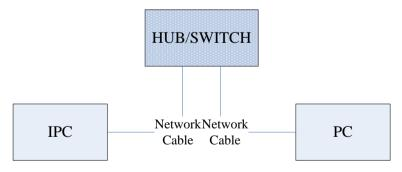
3 Version Upgrade Procedure

3.1 Upgrade Overview

3.1.1 Version Upgrade Environment

1. Network Architecture for Upgrade

Figure 1 Network architecture



As shown in this figure, the version files are stored on the PC that is connected to the IPCs through the network.

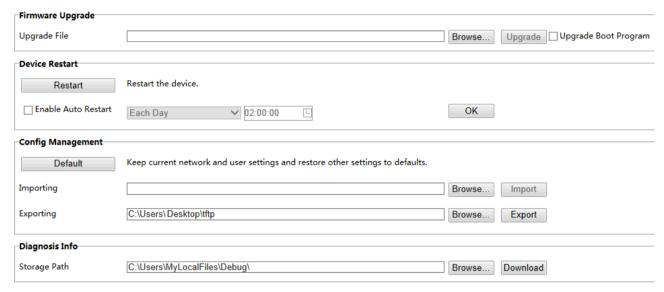
3.1.2 Version Upgrade Modes

You can upgrade through the Web.

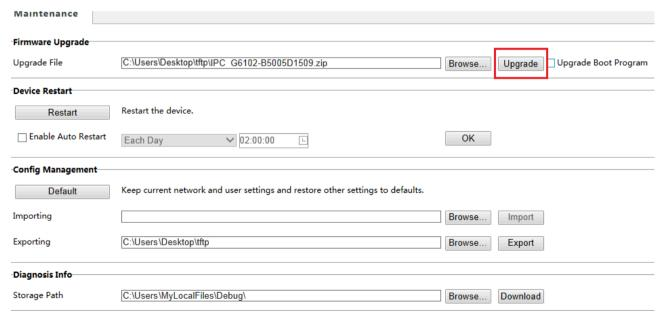
3.2 Upgrade Procedure

3.2.1 Upgrade Through the Web

- Log in to the Web interface as admin (default password:123456).
- (2) Click **Setup > Maintenance > Device Maintenance**. The **Device Maintenance** page is displayed.



- (3) Click **Browse** in the **Firmware Upgrade** area. In the **Select** dialog box that appears, select the upgrade file package, for example, IPC HCMN1102 -XXXXX.zip, and then click **Open.**
- (4) Click **Upgrade**. You cannot operate on other pages during the upgrade process.



(5) Wait till the upgrade is completed. A message appears to indicate successful upgrade and prompt you to log in again after the device restarts.

 $\hbox{@ 2014-2016},$ Zhejiang Uniview Technologies Co., Ltd. All Rights Reserved.

No part of this manual may be reproduced or transmitted in any form or by any means without prior written consent of Zhejiang Uniview Technologies Co., Ltd.

The information in this manual is subject to change without notice.